An overview of Covid-19 patients with and without comorbid Diabetes Mellitus at Surabaya Hajj general hospital

Uswatun Hasanah^{1*}, Endang Darmawan¹, Sugiyarto²

- ¹ Faculty of Pharmacy, Universitas Ahmad Dahlan, Yogyakarta, Indonesia
- ² Faculty of Sciences and Applied Sciences, Universitas Ahmad Dahlan, Yogyakarta, Indonesia
- *corresponding author: e-mail: uswatun.uh223@gmail.com

ARTICLE INFO

ABSTRACT

Article history

Received: 01-02-2022 Revised: 13-04-2022 Accepted: 21-06-2022

Keywords

Covid-19
Diabetes mellitus
Random blood glucose
Death
Severity
Comorbid

Diabetes mellitus (DM) is one of the most common comorbidities found in patients infected with Covid-19 with severity and death. To obtain an overview of Covid-19 patients with and without comorbid DM. A retrospective cohort study, taking subjective data on Covid-19 patients with and without DM at Surabaya Hajj general hospital for the period of March 2020 to June 2021. Data analysis using the Chi-square test was to determine differences in both test variables. The death of Covid-19 patients with comorbid DM was found with the condition in which the average random blood glucose (RBG) increased by >150 mg/dl (286 mg/dl), as well as in recovered patients (197 mg/dl); meanwhile, patients without comorbid DM died with also an increase in the RBG value (166 mg/dl). Male patients were found to be more prone to get infected with Covid-19 than female patients. It can be concluded that there was no significant difference in the severity of cases in Covid-19 patients with comorbid DM and without comorbid DM. Deaths due to Covid-19 in patients with comorbid DM or without comorbid DM occurs due to the increasing blood glucose value by >150 mg/dl.

This is an open access article under the CC-BY-SA license.



1. Introduction

Diabetes mellitus (DM) is a disease that becomes one of the health problems both in Indonesia and in various countries in the world (Purnomo, 2018). Since the outbreak caused by the severe acute respiratory syndrome (SARS-CoV-2) virus in December 2019, DM as become a special concern. DM can be a risk factor that can increase the severity leading to death in Covid-19 patients (Mahamat-Saleh et al., 2021; Varghese et al., 2021). Data from the Ministry of Health in January 2022 recorded the death rate in Indonesia as reaching 3.3% (Ministry of Health, 2022).

Corona Virus Disease (Covid-19) can affect the physiological system of patients with diabetes mellitus which can aggravate the condition which might lead to death. This was due to an increase in the expression of Angiotensin-Converting Enzyme 2 (ACE2) and an extension of the time for viral clearance (Rahayu et al., 2021). Pathophysiologically, DM patients infected with Covid-19 occur because of an increase in ACE2 expression, an increase in furin which can propel virus replication process, and disruption in T cells (Kumar et al., 2020). Excessive stress conditions can trigger high secretion of catecholamine and glucocorticoid hormones resulting in an increase blood glucose. This process causes insulin resistance and blood glucose to increase so as to encourage the production of oxidative stress which inhibits the production of glycolysis and proinflammatory cytokines (Verma et al., 2021).

Comorbid DM was a condition where the patient has experienced an increase in blood glucose levels before being infected with Covid-19. DM is one of the most common comorbidities found in patients who infected Covid-19 (Du et al., 2020). Covid-19 conditions with comorbid DM were able to increase the risk of severity and death (Gregg et al., 2021; Magdy Beshbishy et al., 2021; Norouzi et al., 2021). Recently researches suggest that Covid-19 can have an impact on increasing the risk of DM (Rathmann et al., 2022). DM is a condition characterized by an increase in laboratory values in the form of FPG (Fasting plasma glucose) level of 126 mg/dl (7.0 mmol/l) or an RBG of 200 mg/dl (11.1 mmol/l) (American Diabetes Association, 2010). This study was conducted to obtain an overview of Covid-19 patients with and without diabetes mellitus comorbid on the mortality of patients at Surabaya Hajj general hospital.

2. Materials and Methods

This study used 179 samples of Covid-19 patients that had been adjusted with the research criteria and who have completed treatment. A number of 73 samples were recovered patients and 106 other patients were Covid-19 patients who were died. Comorbid DM on Covid-19 patients were patients who had a history of DM before being infected with Covid-19. The rest of samples were Noncomorbid DM patients are Covid-19 patients who do not have comorbid DM after being infected with Covid-19.

2.1. Type of Research

This is an observational study with a retrospective cohort design that takes subjective data at Surabaya Hajj general hospital for the period of March 2020 to June 2021. Patients were observed in their final condition of being both dead and recovered. Recovered patient is defined as a patient who returns home with a negative PCR or a patient with an improved clinical condition with positive PCR but has completed the isolation period with the approval of the doctor in charge. The ethics of this research were obtained and issued by the hospital in June 2021 No.073/12/KOM.ETIK/2021.

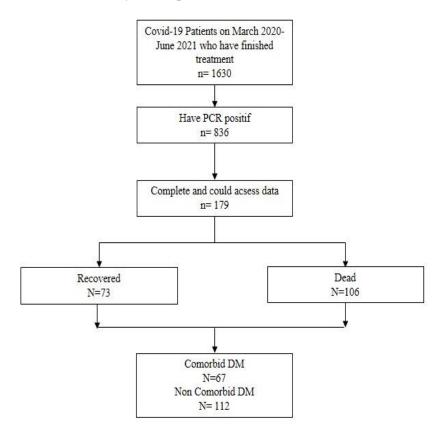


Fig.1. Flowchart sample patients collection

2.2. Research Sample

Research was based on the inclusion and exclusion criteria of the study: Inclusion criteria: Covid-19 patients with positive PCR detection who have undergone isolation, patients with comorbid diabetes mellitus and without diabetes mellitus, proven by their Random blood glucose values in their laboratory results and patients aged >18 years. Exclusion Criteria: patients who were referred to other hospitals before treatment was performed, patients' data were not accessible.

2.3. Data Analysis

To see the differences in the two studied groups (died and recovered), data analysis was carried out using the Chi-square test, with an error tolerance value of p-value <0.05 for each test variable using SPSS software version 20.0.

3. Results and Discussion

Based on the results of the study, there were 179 Covid-19 patients with the final condition of 106 patients dying and 73 patients recovering. There were 55 patients with comorbid DM and 112 patients without comorbid DM in the period of March 2020 to June 2021. Based on the description of the RBG value of Covid-19 patients with comorbid DM and without DM, it was found that Covid-19 patients without comorbid DM also experienced an increase in RBG value of 166 mg/dl in the final condition of dying, but in the recovered patients, the average RBG value was considered normal 110 mg/dl or <150 mg/dl. Meanwhile, Covid-19 patients with comorbid DM, both recovered and dead patients, both experienced an average increase in RBG values of 197 mg/dl and 286 mg/dl Table 1.

The average random blood glucose value in Covid-19 patients with comorbid of DM, both died and recovered, increased compared to the normal value of <150 mg/dl. It was also found that Covid-19 patients who did not have comorbid diabetes mellitus experienced an increase in random blood glucose values during treatment until they died with an average value of 166 mg/dl. The results of the study by Zhu et al., (2020) found that patients with type 2 diabetes mellitus required more medical intervention and had a significantly higher mortality rate (7.8%) and multi-organ injury compared to non-diabetic individuals (Zhu et al., 2020).

DM is a very important risk factor in clinical development and mortality in Covid-19 patients, in addition, well-controlled blood glucose can maintain glycemic variability which is associated with a significant reduction in the mortality effect. Blood glucose was an independent risk factor in the development of critical cases, death in non-critical cases, and in-hospital mortality in critical conditions (HR=1.30, 95% CI 1.03-1.63, p=0.026) (Wu et al., 2020). The results of the meta-analysis showed that each increase in fasting blood glucose (FBG) of 1 mmol/dL could increase the severity of up to 33% (Lazarus et al., 2020), poor prognostic results also occur in Covid-19 patients who have increased GDP values (Cai et al., 2020). DM is associated with an increase in blood glucose that occurs due to the body's lack of insulin or inability to regulate it. The results of Mahardhika's systematic review (2021) suggested that hyperglycemia that occur in both diabetic and non-diabetic Covid-19 patients experience severity to death (Mahardhika, 2021). The severity of Covid-19 is positively correlated with the incidence of hyperglycemia as well as a decrease in blood glucose (Xiao et al., 2021). A study by Shauly-Aharonov et al., (2021) found that elevated pre-infection blood glucose may be a risk factor for severe Covid-19 in non-diabetic patients (Shauly-Aharonov et al., 2021).

Table 1. Random blood glucose value in Covid-19 patients

Random Blood	Average Value		
Glucose Value (RBG)	Without Diabetes mellitus (mg/dl)	With Diabetes mellitus (mg/dl)	
Dead	166	286	
Recovered	110	197	

Diabetic patients with both high and low pre-infection blood glucose are at a risk for severe Covid-19 infection. An increase in blood glucose is predicted to lead to the development of Covid-19 disease and death (Wang et al., 2021). Patients living with diabetes or uncontrolled blood glucose tend to experience disorders of the innate immune system due to the dysfunction of macrophages and lymphocytes which can lead to multiple organ failure. Increased glucose can directly increase the replication of SARS-CoV-2 and continuous glycolysis in which hyperglycemia might lead to viral proliferation. Patients with Covid-19 should be aware of adherence to prescribed drugs and also blood glucose levels should be checked more often than before (Lim et al., 2021).

Mortality in diabetic patients is not affected by anti-diabetic treatment but is thought to be caused by an increase of blood glucose values (Li et al., 2021). Patients with previous comorbid diabetes were found to have a significantly higher mortality rate with hyperglycemia than with normoglycemia (p<0.001). In addition, hyperglycemia was also associated with the need for mechanical ventilation and intensive care unit (ICU) admission (Carrasco-Sánchez et al., 2021). These results can explain the findings in this study, that diabetes mellitus comorbid conditions more commonly led to death than recovery and the severity would increase with the presence of diabetes mellitus, although it had no significant effect (p-value = 0.130). Table 2.

Based on gender, it was found that men were more affected by Covid-19 than women. Female patients with comorbid were at higher number compared to male; furthermore, male patients without comorbid DM are more common than women as shown in Fig.2 and Table 2.

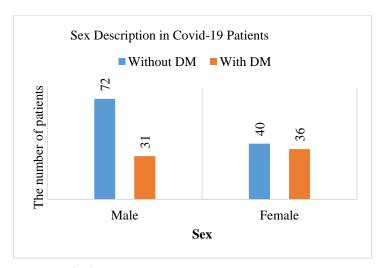


Fig.2. Sex Description In Covid-19 Patients

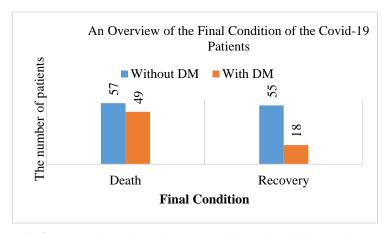


Fig.3. Overview of the Final Condition of Covid-19 Patients

Table 2. An Overview of Covid-19 Patients with and without Comorbid DM

Covid-19 Patients				
Variables	Without Diabetes mellitus	With Diabetes mellitus	P-values	
Sex				
Male	72 (69.9%)	31 (30.1%)	0.018	
Female	40 (52.6%)	36 (47.4%)		
Final Condition				
Dead	57 (53.8%)	49 (46.3%)	0.003	
Recovery	55 (75.3%)	18 (24.7%)		
Case Severity				
Mild	39 (73.6%)	14 (26.4%)	0.130	
Severe	13 (54.2%)	42 (41.2%)		
Critical	60 (62.6%)	67 (37.4%)		

The results showed that death could also occur in Covid-19 patients without comorbid DM which can be seen in Fig. 2 and Table 2. Multivariate analysis in the study of Myers et al., (2021) found that the condition of patients with hyperglycemia, male sex, and older age could increase the risk of intubation to death but not HbA1c value (Myers et al., 2021). Patients with male gender should be more aware of a worse risk of death than female patients (Belice & Demir, 2020). Another finding in the study of Osi et al., (2020) and Nguyen et al., (2021) male patients were found to be more prone to get infected with Covid-19, although there was no significant difference between the two p-values 0.502 (Osi et al., 2020). Another result found that the number of male patients 2.4 times more likely to die than female patients (70.3% vs 29.7%) (Jin et al., 2020). Biological differences such as gender are playing a central role in genetic and hormonal regulation of the immune response in both the innate and adaptive immune systems. Most males with diabetes mellitus are more likely to be hospitalized; in addition, it was found that male patients are at a higher risk of severity and death due to Covid-19 (Kautzky-Willer, 2021). The increase in mortality occurred in male Covid-19 patients 1.89 times higher than in female (Biswas et al., 2021). The results of the study by Goodman et al., (2021), stated that the risk of death was 30% higher in male Covid-19 patients at all ages (Goodman et al., 2021). In general, women have a stronger immune response than men, this is associated with immune-related genes located on the X chromosome or there is an effect of sex hormones on immune cells (Jun et al., 2021). Males have higher plasma levels of pro-inflammatory cytokines and chemokines that can be correlated with non-classical monocytes, whereas females have a stronger T-cell response than males (Takahashi et al., 2020). This makes men be more at risk of infection and death from Covid-19.

4. Conclusion

Death can occur in patients either with or without comorbid diabetes mellitus due to a random increase in blood glucose >150 mg/dl. Hence, an increase in blood glucose in patients infected with Covid-19 should raise a special concern.

Author Contributions: UH data processing, collection, and performing experiments; UH, ED, and SG data analysis and draft manuscript.

Competing Interests

No potential conflict of interest relevant to this article was reported.

Acknowledgment

This study was a part of the first author's master's thesis on post-graduate pharmacy at Universitas Ahmad Dahlan Yogyakarta, Indonesia.

References

- American Diabetes Association. (2010). Diagnosis and classification of diabetes mellitus. *Diabetes Care*, *33*(SUPPL. 1). https://doi.org/10.2337/dc10-S062
- Belice, T., & Demir, I. (2020). The gender differences as a risk factor in diabetic patients with covid-19. *Iranian Journal of Microbiology*, 12(6), 625–628. https://doi.org/10.18502/ijm.v12i6.5038
- Biswas, M., Rahaman, S., Biswas, T. K., Haque, Z., & Ibrahim, B. (2021). Association of Sex, Age, and Comorbidities with Mortality in COVID-19 Patients: a systematic review and meta-analysis. *Intervirology*, *64*(1), 36–47. https://doi.org/10.1159/000512592
- Cai, Y., Shi, S., Yang, F., Yi, B., Chen, X., Li, J., & Wen, Z. (2020). Fasting blood glucose level is a predictor of mortality in patients with COVID-19 independent of diabetes history. *Diabetes Research and Clinical Practice*, 169. https://doi.org/10.1016/j.diabres.2020.108437
- Carrasco-Sánchez, F. J., López-Carmona, M. D., Martínez-Marcos, F. J., Pérez-Belmonte, L. M., Hidalgo-Jiménez, A., Buonaiuto, V., Suárez Fernández, C, et al., (2021). Admission hyperglycaemia as a predictor of mortality in patients hospitalized with COVID-19 regardless of diabetes status: data from the Spanish SEMI-COVID-19 Registry. *Annals of Medicine*, *53*(1), 103–116. https://doi.org/10.1080/07853890.2020.1836566
- Du, M., Lin, Y.-X., Yan, W.-X., Tao, L.-Y., Liu, M., & Liu, J. (2020). Prevalence and impact of diabetes in patients with COVID-19 in China. *World Journal of Diabetes*, 11(10), 468–480. https://doi.org/10.4239/wjd.v11.i10.468
- Goodman, K. E., Magder, L. S., Baghdadi, J. D., Pineles, L., Levine, A. R., Perencevich, E. N., & Harris, A. D. (2021). Impact of sex and metabolic comorbidities on Coronavirus disease 2019 (COVID-19) mortality risk across age groups: 66 646 inpatients across 613 U.S. hospitals. *Clinical Infectious Diseases*, 73(11), e4113–e4123. https://doi.org/10.1093/cid/ciaa1787
- Gregg, E. W., Sophiea, M. K., & Weldegiorgis, M. (2021). Diabetes and covid-19: Population impact 18 months into the pandemic. *Diabetes Care*, 44(9), 1916–1923. https://doi.org/10.2337/dci21-0001
- Jin, J. M., Bai, P., He, W., Wu, F., Liu, X. F., Han, D. M., Liu, S., & Yang, J. K. (2020). Gender differences in patients with COVID-19: Focus on severity and mortality. *Frontiers in Public Health*, 8(April), 1–6. https://doi.org/10.3389/fpubh.2020.00152
- Jun, T., Nirenberg, S., Weinberger, T., Sharma, N., Pujadas, E., Cordon-Cardo, C., Kovatch, P., & Huang, K. (2021). Analysis of sex-specific risk factors and clinical outcomes in COVID-19. Communications Medicine, 1(1). https://doi.org/10.1038/s43856-021-00006-2
- Kautzky-Willer, A. (2021). Does diabetes mellitus mitigate the gender gap in COVID-19 mortality? *European Journal of Endocrinology*, *185*(5), C13–C17. https://doi.org/10.1530/EJE-21-0721
- Kumar, A., Gupta, R., Ghosh, A., & Misra, A. (2020). Diabetes in COVID-19. January.
- Lazarus, G., Audrey, J., Wangsaputra, V. K., Tamara, A., & Al, E. (2020). *High admission blood glucose independently predicts poor prognosis in COVID-19 patients: A systematic review and dose-response meta-analysis. January*.
- Li, F., Cai, Y., Gao, C., Zhou, L., Chen, R., Zhang, K., Li, W., Zhang, R., Zhang, X., Wang, D., Liu, Y., & Tao, L. (2021). Effects of Diabetes and Blood Glucose on COVID-19 Mortality a retrospective observational study. *MedRxiv*, 2021.01.21.20202119.
- Lim, S., Bae, J. H., Kwon, H. S., & Nauck, M. A. (2021). COVID-19 and diabetes mellitus: from pathophysiology to clinical management. *Nature Reviews Endocrinology*, *17*(1), 11–30. https://doi.org/10.1038/s41574-020-00435-4
- Magdy Beshbishy, A., Oti, V. B., Hussein, D. E., Rehan, I. F., Adeyemi, O. S., Rivero-Perez, N., Zaragoza-Bastida, A., Shah, M. A., Abouelezz, K., Hetta, H. F., Cruz-Martins, N., & Batiha, G. E. S. (2021). Factors behind the higher COVID-19 risk in diabetes: a critical review. *Frontiers in*

- Public Health, 9(July), 1–13. https://doi.org/10.3389/fpubh.2021.591982
- Mahamat-Saleh, Y., Fiolet, T., Rebeaud, M. E., Mulot, M., Guihur, A., El Fatouhi, D., Laouali, N., Peiffer-Smadja, N., Aune, D., & Severi, G. (2021). Diabetes, hypertension, body mass index, smoking and COVID-19-related mortality: A systematic review and meta-analysis of observational studies. *BMJ Open*, 11(10). https://doi.org/10.1136/bmjopen-2021-052777
- Mahardhika, G. S. (2021). Hyperglycemia Induced by COVID-19 with and without present diabetes: a systematic review. *KELUWIH: Jurnal Kesehatan Dan Kedokteran*, 2(2), 64–74. https://doi.org/10.24123/kesdok.v2i2.4431
- Ministry of Health. (2022). Covid-19 Situation.
- Myers, A. K., Kim, T. S., Zhu, X., Liu, Y., Qiu, M., & Pekmezaris, R. (2021). Predictors of mortality in a multiracial urban cohort of persons with type 2 diabetes and novel coronavirus 19. *Journal of Diabetes*, *13*(5), 430–438. https://doi.org/10.1111/1753-0407.13158
- Nguyen, N. T., Chinn, J., de Ferrante, M., Kirby, K. A., Hohmann, S. F., & Amin, A. (2021). Male gender is a predictor of higher mortality in hospitalized adults with COVID-19. *PLoS ONE*, *16*(7 July), 1–6. https://doi.org/10.1371/journal.pone.0254066
- Norouzi, M., Norouzi, S., Ruggiero, A., Khan, M. S., Myers, S., Kavanagh, K., & Vemuri, R. (2021). Type-2 diabetes as a risk factor for severe covid-19 infection. *Microorganisms*, *9*(6), 1–17. https://doi.org/10.3390/microorganisms9061211
- Osi, A. A., Abdu, M., Muhammad, U., Ibrahim, A., Isma'il, L. A., Suleiman, A. A., Abdulkadir, H. S., Sada, S. S., Dikko, H. G., & Ringim, M. Z. (2020). A classification approach for predicting COVID-19 Patient's survival outcome with machine learning techniques. *MedRxiv*. https://doi.org/10.1101/2020.08.02.20129767
- Purnomo, Y. (2018). Potential oral glucose tolerance of soybean seed extract (Glycine max), ginger rhizome (Zingiber officinale) and their combination in a diabetic rat model. *EJKI*, 7(1), 45–50.
- Rahayu, L. A. D., Admiyanti, J. C., Khalda, Y. I., Ahda, F. R., Agistany, N. F. F., Setiawati, S., Shofiyanti, N. I., & Warnaini, C. (2021). Hypertension, Diabetes Mellitus, and Obesity as Major Comorbid Factors for Covid-19 Patient Mortality: A Literature Study. *JIMKI: Jurnal Ilmiah Mahasiswa Kedokteran Indonesia*, 9(1), 90–97. https://doi.org/10.53366/jimki.v9i1.342
- Rathmann, W., Kuss, O., & Kostev, K. (2022). Incidence of newly diagnosed diabetes after Covid-19. *Diabetologia*, 65(6), 949–954. https://doi.org/10.1007/s00125-022-05670-0
- Shauly-Aharonov, M., Shafrir, A., Paltiel, O., Calderon-Margalit, R., Safadi, R., Bicher, R., Barenholz-Goultschin, O., & Stokar, J. (2021). Both high and low pre-infection glucose levels associated with increased risk for severe COVID-19: New insights from a population-based study. *PLoS ONE*, *16*(7 July), 1–11. https://doi.org/10.1371/journal.pone.0254847
- Takahashi, T., Ellingson, M. K., Wong, P., Israelow, B., Lucas, C., Klein, J., Silva, J., Mao, T., et al., (2020). Sex differences in immune responses that underlie COVID-19 disease outcomes. *Nature*, 588(7837), 315–320. https://doi.org/10.1038/s41586-020-2700-3
- Varghese, E., Samuel, S. M., Liskova, A., Kubatka, P., & Büsselberg, D. (2021). Diabetes and coronavirus (SARS-CoV-2): Molecular mechanism of MAU etformin: Inordertomaintaincon intervention and the scientific basis of drug repurposing. *PLoS Pathogens*, *17*(6), 1–20. https://doi.org/10.1371/journal.ppat.1009634
- Verma, A. K., Ali Beg, M. M., Bhatt, D., Dev, K., Alsahli, M. A., Rahmani, A. H., & Goyal, Y. (2021). Assessment and management of diabetic patients during the COVID-19 pandemic. *Diabetes, Metabolic Syndrome and Obesity: Targets and Therapy*, 14, 3131–3146. https://doi.org/10.2147/DMSO.S285614
- Wang, W., Zhao, X., Wei, W., Fan, W., Gao, K., He, S., & Zhuang, X. (2021). Angiotensin-converting enzyme inhibitors (ACEI) or angiotensin receptor blockers (ARBs) may be safe for COVID-19 patients. *BMC Infectious Diseases*, 21(1), 1–8. https://doi.org/10.1186/s12879-021-

05821-5

- Wu, Y.-C., Chen, C.-S., & Chan, Y.-J. (2020). The outbreak of COVID-19. *Journal of the Chinese Medical Association*, 83(3), 217–220. https://doi.org/10.1097/JCMA.0000000000000270>Wu
- Xiao, F., Zhou, Y., Zhang, M., Chen, D., Peng, S., Tang, H., Li, L., Tang, C., Liu, J., Li, B., & Zhou, H. (2021). Hyperglycemia and blood glucose deterioration are risk factors for severe COVID-19 with diabetes: a two-center cohort study. *Journal of Medical Virology*. https://doi.org/10.1002/jmv.27556
- Zhu, L., She, Z.-G., Cheng, S., & Qin, J.-J. (2020). Association of blood glucose control and outcomes.pdf. *Cell Metabolism*, *31*(June), 1068–1077.