

UNIVERSITAS AHMAD DAHLAN **JURNAL BIOEDUKATIKA**

http://journal.uad.ac.id/index.php/BIOEDUKATIKA 2338-6630 (Print) | 2541-5646 (Online)



Development of augmented reality learning media on human reproductive system using discovery learning models to improve students' cognitive ability of Grade XI in SMAN 13 Jambi City

Husmayani Muny Putri ^{1,*}, Kartika Ratna Pertiwi ²

Biology Education Department, Faculty of Mathematics and Natural Sciences, Universitas Negeri Yogyakarta, Indonesia

¹ husmayanimuny.2020@student.uny.ac.id *; ² kartika.pertiwi@uny.ac.id

* Corresponding author

Submission July 11, 2022

Revision August 16, 2022

Augmented Reality

Discovery Learning

Learning Media

Cognitive skill

Accepted September 23, 2022

ARTICLE INFO

Article history

Kevword:

ABSTRACT

Human reproductive system is an important topic to be mastered by students in high school, however, the learning results of this topic in National Exam was still reported unsatisfactory. Therefore, developing a 3D-based learning media could be a potential solution to ease students in learning about this topic. We aimed to develop an Augmented Human Reproductive System Reality (AR) media on the human reproductive system topic, determine the feasibility and determine the effectiveness of using the media to improve students' cognitive abilities. This study used the ADDIE model (Analysis, Design, Development, Implementation, & Evaluation) and was conducted at SMAN 13 Jambi City. The test subjects were students of class XI in Science class. Data collection was performed with questionnaires to obtain product feasibility data based on validation results from experts, Biology teachers, and student responses. Multiple choice tests were used to obtain data on the effectiveness of using the media. The questionnaire data for the feasibility of the media were analyzed descriptively, while the effectiveness of the developed media were analyzed with Mann-Whitney test. The results showed that validation from both material and media experts are in very good category, scoring 100% and 95%, respectively. The response from biology teachers was also in good category, showing 92% as well as the result from the student's response (83.5%). Therefore, the developed AR media is considered suitable to be used in learning. The cognitive ability of students who are taught with and without AR media was not significantly different. The average posttest score for the treatment class was 49.23, gain=0,2; and the control class was 43.5, gain=0.1, p= 0.125). Although there is no significant difference in students' cognivite ability, there is a tendency of increasing students' learning outcomes using the AR media rather than not using the AR media.



This is an open-access article under the CC-BY-SA license



Introduction

The Covid-19 pandemic not only has affected health problems, but also caused problems in almost all aspects of life. In education, as reported by the Center of Education Assessment (Puspendik, 2019), the data from Indonesian National High School Exam demonstrated that the students' learning outcomes were still considered low. There were only 49.5 % students who answered correctly the questions on the structure and function of living things, and 51.95 % students on the human reproductive system topic. In line with that, our observation to gather data on learning outcomes and need assessment of human reproductive system topic. demonstrated that the students' mastery in learning human reproductive system topic at SMAN 13 Jambi City was also still low. There were only 46.2 % students who have completed the minimum mastery criteria.

have different The students learning outcomes due to various factors. one of which is the differences in their cognitive abilities. This difference is caused development bv cognitive that occurs during a student's life. Kamelia et al. (2018) states that without cognitive function. students will not be able to understand what is conveyed by the teacher. Rosa (2017) adds that cognitive ability is one of the most important areas of assessment in the learning process. This ability consists of six stages, namely memory, understanding. analysis, evaluation application,

and creation according to Bloom's taxonomy.

Cognitive ability is related to students' learning outcomes that represent the effective condition of students on certain subjects. The learning outcomes are obtained through assessment (Febriana. 2019). The realm of cognitive ability assessment according to UU Nomor 23 Tahun 2016 is the activity used to measure students' mastery of knowledge (Ituga, 2021). Assessment of cognitive abilities can be conducted with written tests. oral tests, assignments or giving problems case or studies (Nurzannah & Carlina, 2021). Thus, low learning outcomes can indicate low cognitive abilities as well.

Based on our needs analysis the cognitive ability study. of students at SMAN 13 Jambi City in human reproductive system topic is also still quite low. Needs analysis conducted was also through interviews with Biology teachers at the high school. According to the teachers, one of difficult topics to teach was the human reproductive system. The mastering of this topic requires good visualization while access to deliver this was very limited during the pandemic. The teacher stated that he had difficulty delivering the material optimally because learning during the pandemic was carried out online. Teachers could only convey briefly material and give through assignments google classroom and whatsapp groups. Supporting this, needs analysis carried out in class XI using a google questionnaire via form. revealed that around 57.6 %

students experienced difficulties when learning human reproductive system topic. The number of Latin terms that are difficult to remember and the many organs that make up the reproductive system are factors that make it difficult for students to understand the topic (Achmad et al., 2020). Students need to recognize structure the and relate the structure to its function, besides that there are processes that are difficult for them to imagine such as hormonal mechanisms in the menstrual cycle (Hikmawati et al., 2014). Supporting this, Syahdiani et al. (2017) said that there are some parts of the reproductive system topic that are difficult to explain using the lecture method. Yasin & Ducha (2017) added that this topic consists of concepts that require visualization and there are many that are difficult terms to remember.

On the other hand, although the human reproductive system topic is difficult for students to understand but it is actually an interesting topic (Billik, 2021). Students said that by studying this topic, they can find out what reproductive organs are in the body, know how the system works, know the ins and outs of the human reproductive process, and remember to always maintain the health of reproductive organs and. Ilhami et al. (2021) stated that the topic of human reproduction is booming in Indonesia, especially those related to sexual deviant behavior in the school environment. One of the factors is the low understanding of students' sex because this topic is still considered taboo by the public. Therefore, the human reproductive system topic

has an important role as an appropriate means of sex education for high school students. Tenzer et al. (2022) added that scientific sex education topic is closely related to daily life.

All in all, problems related to learning human reproductive topic, need to be resolved soon (Tanuwijava & Tambunan, 2021); Dzalila et al. (2020) said that if obstacles in learning were not resolved immediately, it would lead to long-term negative effects. An example is the decrease in enthusiasm for learning and student achievement. Furthermore, Lubis & Simatupang (2014) said that reproductive the system topic contains concepts that are difficult to observe (intangible) directly so that the provision of learning media will help the student learning process. This is fitted with our observation that another problem experienced during learning is the difficulty of finding suitable media due to the lackness of innovative media. The media that teachers have used so far to deliver topic has not yet fully helped students understand the topic. Similarly, students also said that they needed other media to understand the topic. The teacher further stated that she wanted to teach with media that was easily accessible bv students via smartphones.

There are various types of media that can be developed in learning, one of which is Augmented Reality (AR) learning media. The term AR was first introduced by Morton Heilig, a cinematographer in the 1950s. AR is the latest technology that combines computer-generated objects and text into real images

and videos (Cho et al., 2017). AR media is not only an interactive medium SO that the learning environment becomes interesting and fun, but also a medium that can help students understand concepts and theories, stimulate students to conceptualize and interpret topic with a three-dimensional display strengthen perceptions and (Ivanova & Ivanov, 2011). This media also has interesting features. is flexible and provides a complex learning experience (Radu, 2012). In addition, AR media can reduce educational costs because application updates are cheaper than reprinting textbooks (Hassan, 2019).

Aditama et al. (2019) states that in the field of education, AR technology can help increase the effectiveness of learning, especially in visualizing concepts. In line with that, Qumillaila et al. (2017) said that AR had a positive influence on education. Although still relatively new, this content is interesting. Nonetheless, it is still quite difficult for teachers and students to create the AR media, because it requires significant technical knowledge during the media design process. In line with this, our needs analysis also found that only 30% of students at SMAN 13 Jambi City have heard of the AR media and only 15% have used it in learning. Meanwhile, the teacher had never even heard of the AR media. Andriyana et al. (2013) further added that the development of ARmedia in the field based of education is still a little, so that the opportunities for developing this media is the big chance.

AR media can be used in various subjects including Biology. The use

of AR media is expected to help students clearly see the to morphological structure of the studied organ being the and mechanisms that occur the in human reproductive system. This is because AR is able to visualize the concept being taught to make it look real. Kawuryan & Raharjo (2012) explained that to be more effective, students must interact with the visual for information processing to occur.

Visualization of the topic is related to cognitive abilities. If a material requires good visualization in its delivery, but cannot be accomplished with limited media, it will result to incomplete concept received by the students. Visualization problems can be overcomed by using AR media because this media is based on three dimensions (3D). Objects that are spherical in shape can be presented as round as in reality, while two-dimensional media are not able to present such information. Slamet (2020) states that 3D media tends to be more two-dimensional realistic than media.

One of the models that can that can be combined with AR media in learning is a discovery learning model. Cheah et al. (2014) stated that AR has been widely introduced including its learning with discovery models. In addition. at the beginning of its development, the portable AR version was designed to illustrate the ability to improve experiences hands-on through discovery-based learning. Cabiria (2012) added that AR media with discovery learning models is a learning process that provides a practical alternative to combine

information in one platform that is difficult to do in the real world. In line with this explanation, learning in this study uses a discovery learning model. One of the functions of this model is to help students improve and enhance cognitive processes (Septiawan et al., 2016). This cognitive process is related to the ability of students to understand the topic which ultimately leads to their cognitive abilities.

AR media that is able to visualize the concept and the discovery learning model which objects to improve the thinking process, both can potentially be alternative solution to overcome learning problems related to cognitive abilities. The combination of AR media and discovery learning models is considered suitable to overcome problems in learning. We conducted research to develop AR media for human reproductive system topic using discovery learning models to improve the cognitive abilities of students from Grade XI high school SMAN 13 Jambi City, Indonesia.

Method

This research used the Design and Development Research (DDR) approach developed by Richey & Klein (2007). The DDR approach can use several product development models such as ADDIE, ASSURE, and the Dick & Carey model (Wahid, 2019). In this study, the ADDIE model consists of Analysis, Design, Development, Implementation & Evaluation was chosen. The stages of development in this research are described in detail as follows:

Analysis

The analysis phase in this research consisted of needs

analysis and literature study. Needs analysis was conducted bv interviewing Biology teachers and giving questionnaires to students via google form. Based on the results of the needs analysis, a literature study was then conducted obtain relevant information to related to the problems found. Literature study was done bv searching for information through books and internet sites.

Design

The next stage was the product design. In this study, product design consists of conceptualizing and designing products with the consideration that AR products are based on aspects of material characteristics that require visualization. The design stage produced story boards, as well as samples of 3D objects related to the description of organ structures and diseases in the human reproductive system.

Development

The concept that had been created was then put on through product development activities. The making of AR media used several software, including CorelDRAW 2019, Adobe Audition CC 2019, Blender 3D, Substance Painter 3D, Adobe Photoshop CS6, Unity 3D 2019 and EasyAR. After the product was finished. validation was carried out by material and learning media experts using а questionnaire instrument. Suggestions and comments from experts were then used as the basis for revision. The revised product was then tested through a limited trial to get responses from students and

Biology teachers, using а questionnaire instrument. Sampling was performed with purposive technique. sampling Inclusion criteria in this study include Grade XI students who will study this topic, have never used AR media on human reproductive system topic, smartphones and provide have respondents, while the exclusion criteria include students who are sick and absent at the time of the study. Suggestions from students and teachers were also used as the basis for revising the product.

Implementation

This stage was carried out to obtain information on the effectiveness of using AR media in improve students' learning to cognitive abilities. This stage was carried out with а quasiexperimental nonequivalent control group design. Sampling was done convenience sampling with technique. The sample in this study was class XI SMAN 13 Jambi City, consisted of an experimental class (XI MIPA 2) and a control class (XI MIPA 3). The experimental class was taught with AR media using discovery learning models, while the control class used ordinary student worksheet media with the same discovery model.

Evaluation

The evaluation stage of the ADDIE development model can basically be carried out throughout the implementation of the five research steps (Panggabean & Danis, 2020). The evaluation carried out in this study at the analysis stage was to review the results of the analysis and the literature study that had been carried out. At the design

stage, evaluation was carried out on the story board and object samples by re-checking all components starting from writing, clarity of story board flow, clarity of object samples. clarity of application design, and on. At the SO development stage, evaluation was carried out together in product revision activities. At the implementation stage, evaluation was carried out after implementing stage whereby learning using AR media was carried out.

Data collection techniques in this study used non-test and test techniques. The non-test technique used an interview sheet and a questionnaire instrument. Data collection was carried out during needs analysis, expert validation, and limited trials. Data obtained from non-test instruments was analyzed descriptively. The analysis results were then interpreted into qualitative data, and categorized qualitative into categories according to the percentages as seen in table 1.

Table 1. Range of Percentages andCategoriesofQualitativeAssessment

10000	Range of	
No.	Percentages (%)	Categories
1	$75 < \text{score} \le 100$	Very Good
2	50 < score ≤ 75	Well
3	25 < score ≤ 50	low
4	$0 \le \text{score} \le 25$	Not Good
Sourc	e: Modification	of Riduwan
(2011)	

Putri, dkk | Development of augmented reality learning media...

The analysis technique of the test instrument used a gain score by Hake (1999) to determine the increase of students' cognitive abilities The results of the gain calculation were score then interpreted into the value (g) in Table 2. In addition, hypothesis testing was also used to see the effectiveness of using AR media in students' learning, using the Mann-Whitney test.

Table 2.	Gain Score	e Interpretation

No	Score (g)	Classification
1	g < 0.3	Low
2	0.7 <u>< g <</u>	Medium
	0.3	
3	g > 0.7	High
Source	: Susanto (2012)	

Results and Discussion

This study follows a DDR research approach, belong to a DDR type one. Susilawati et al. (2021) explained that DDR type one, namely development research. directly produces products with certain conditions such as software for teaching materials. In addition, type one is also used contextually. product development that the process is based on the conditions described in the needs analysis and on an evaluation of the final Kamarulzaman (2021) product. explains that ADDIE is a model that is in line with the DDR approach.

The results of the development of AR media can be seen in Figure 1. This study produces 3D-based AR media that can be easily accessed by students via smartphones. The AR developed by the researcher is markerless AR, so it can be used without the need for a specific marker. The use of this kind of AR is more practical because it does not require printed markers, so AR can be used flexibly.

This AR media also displays human the organs of the reproductive system in detail because they are separated into several 3D objects. There are six 3D objects each in the male and female reproductive systems consisting of reproductive organs (normal). gamet cells and reproductive organs that are affected by certain diseases or disorders. Each object is also equipped with audio an explanation. In addition, 3D objects can be rotated 360° and has a zoom in, zoom out feature. The developed AR media is also equipped with information about indicators of competency achievement that must be achieved by students in learning. In addition, there is a student worksheet that can be used as a supporter in learning. There are pretest and post-test questions in this media which are equipped with explanations for each question.

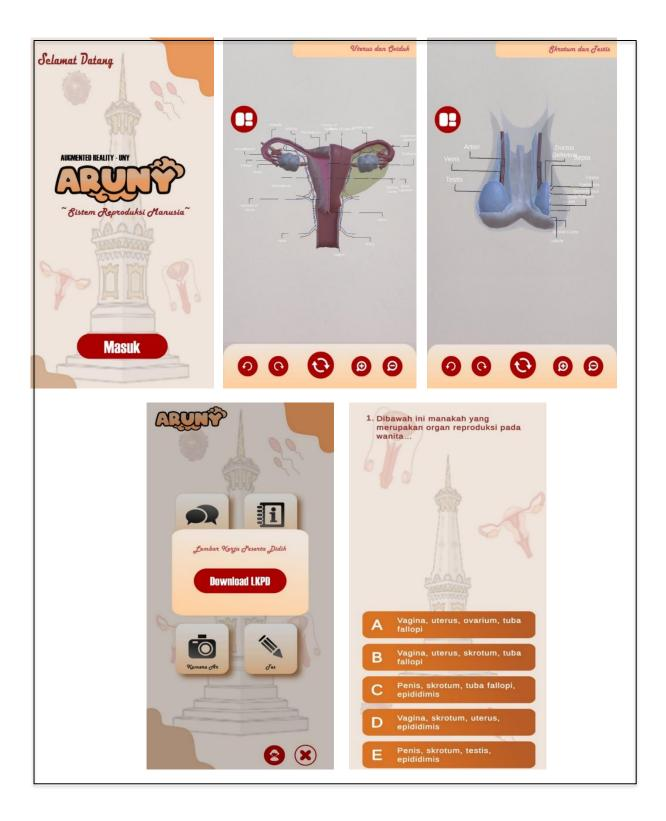


Figure 1. AR Media Display



Expert Validation Results

Putri, dkk | Development of augmented reality learning media...

After the AR media has been developed, the next process is the validation by the material and media experts. Validation aims to determine the feasibility of the resulting media (Dewi et al., 2018). The results of the material and media expert validation can be seen in Table 3 and Table 4, respectively. Both results show that the feasibility of AR media is overall in the very good category. Based on these results, it can be concluded that the developed AR media on human reproduction is suitable to be used in Biology learning activities.

Table	3.	Material	Expert	Validation
Assess	ment	t Results		

Ν	Assessmen	Percentag	categor
0	t Aspect	e (%)	У
1	Relevance	100	Very
			Good
2	Construct	100	Very
			Good
3	Language	100	Very
	0.0		Good
4	Serving	100	Very
	Equipment		Good
	Average	100	Very
	Average	100	
			Good

Table 4.MediaExpertValidationAssessment Results

Ν	Assessmen	Percentag	categor
0	t Aspect	e (%)	У
1	Efficiency	94	Very
	2		Good
2	Appearance	92	Very
	11		Good
3	Usefulness	100	Very
			Good
	Average	95	Very
			Good

Limited Trial Results

After revisions were made based on expert suggestions and comments, then limited trials on teachers and students were carried out. The results of the assessment by the Biology teacher and of student responses are presented in Table 5 and in Table 6, respectively, showing the overall feasibility of AR media is in the very good category. Based on these results, it can be concluded that the developed AR media on human reproduction is suitable to be used in Biology learning activities.

Tabel	5.	Assessn	nent c	of the	Developed	AR
Media	by	^v Biology	Teach	hers		

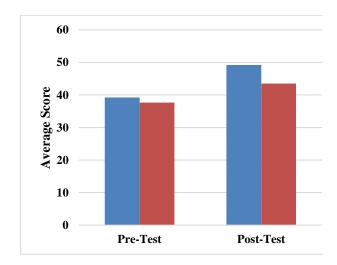
Ν	Assessmen	Percentag	categor
0	t Aspect	e (%)	У
1	Theory	84	Very
	•		Good
2	Appearance	88	Very
	11		Good
3	Application	100	Very
	11		Good
4	Language	88	Very
	00		Good
5	Achieveme	100	Very
	nt		Good
	Average	92	Sangat
	menage	52	baik

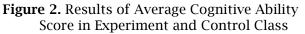
Tabel	6.	Students'	Responses	on	the
Develo	ped	AR Media			

Ν	Assessmen	Percentag	categor
0	t Aspect	e (%)	У
1	Theory	84	Very
	2		Good
2	Application	86	Very
			Good
3	Appearance	86	Very
	11		Good
4	Audio	80	Very
			Good
5	Achieveme	83	Very
	nt		Good
6	Usefulness	82	Verv
0	0 seruniess	÷-	Good
	Average	83.5	Sangat
	11.014.00		baik

Students' Cognitive Ability Results

Based on the results from the assessment of cognitive abilities in experimental and control class, it is known that the minimum pre-test and post-test scores of the experimental class are higher than the control class. Although the maximum pre-test and post-test scores for the experimental class were lower than the control class, the average value of the pretest and post-test of the experimental class was higher than that of the control class. The graph mapping the results of the average cognitive ability scores of the experimental class and the control class can be seen in Figure 2.





The results of the cognitive ability improvement test are presented in table 7. It can be seen that the increase of student learning outcomes in the experimental class is higher than the control class, but the increase is in the low category.

Table 7. Cognitive Ability ImprovementTest Results

No	Average Score	Experiment Class	Control Class
1	Pre-Test	39,23	37,63
2	Post-	49,23	43,5
	Test		
	Gain	0,2	0,1

Hypothesis Test Results

The results of the hypothesis test can be seen in table 8. It shows that there is no difference in the increase of cognitive abilities between students who are taught with and without AR media. Although the difference of effectiveness is not significant, there is still a tendency to increase student learning outcomes on reproductive system topic using AR media compared to without AR media.

Table 8. Mann-V	Whitney Test	t Results
	Learning	Conclusion

	8	
	Results	
Asymp. Sig.	.125	H0 accepted
(2-tailed)		

Our study has succeeded in developing AR media using discovery model on human

reproductive topic and it was declared feasible according to expert validation, teacher's assessment, and students' Although there responses. was no significant difference of students' cognitive abilities between learning with and without AR media, the results still show an increase trend of cognitive abilities when students used AR media in their learning. There are several possible causes for this, firstly the learning process did not run optimally during the pandemic because schools still enforce an odd-even system, so that only 50% of students study offline and 50% of other students study online. Students who study online take part in learning through whatsapp groups and google classroom. Learning with a system like this causes teachers to be unable to monitor student learning activities as a whole, especially for students who study online. The evidence could be seen when filling out the pre-test and post-test, students who study online are mostly late for work and must be contacted one by one to immediately fill out the test. Second, some students have installing difficulties in applications because of some reasons, either their smartphones are not Android-based, or their smartphone memory is full so they cannot access AR media. Juannita & Adhi (2017); Qumillaila et al. (2017) stated that this was one of the inhibiting factors for the use of AR media in learning. Third, ARbased learning allows interaction between users and computer systems. However, interaction problems may arise due to inexperienced users and possible limitations of the camera's viewing area. AR that is difficult to use for this reason, as well as complex instructions can increase cognitive load (Ibili, 2019). In line with this statement, AR media used in learning is relatively very new for students. Smartphones used by students are also different, so there may be differences in the limitations of the AR display area.

Fourth, learning with AR in this study also uses a discovery learning model. This model is also a new learning model for students. At the time of learning, they felt unfamiliar with this model, especially with regard to syntax instruction during learning. This allows the emergence of interaction problems when using AR media. Moreover, the model used is discovery learning which requires students to be able to learn independently following

the existing syntax. Based on the students' explanation, they have never learned to use a particular learning model. The teacher only uses the lecture and discussion method in several learning. In addition, this model takes a long time for students to find theory (Darmadi, 2017). This is also one of the problems in the research because the allocation of learning time is reduced during the pandemic period by 35 minutes per 1 hour lesson. Thus, the learning process becomes less effective and efficient. Ngabidin (2021) also said that this model is oriented to HOTS (Higher Order Thinking Skill) and requires students to learn independently in the form of searching. finding and formulating learning concepts. Darmadi (2017) adds that this model helps students improve and enhance cognitive processes, but there is an assumption that the mind is ready to learn, so that student who are less intelligent will have difficulties in thinking or expressing the relationship between written and oral concepts.

Furthermore, AR media may be ineffective in particular with regard to significant pedagogical issues (e.g., need for more class time, inappropriateness in crowded classrooms, inadequate experience of instructors with technology) and technical issues with AR technology that need to be resolved (Akcayir & Akcayir, 2016). In some cases, it was also known that the use of AR media was dominated by teachers in discussions and thus limited student involvement. On the other hand, there are also differences in abilities between one student and another. For some students, AR is not an effective teaching strategy. In some cases, low achieving students do show the benefits of learning through experience with AR media but have not been able to get high achievements (Radu, 2012).

Based on this explanation, it is known that the use of AR media which is classified as effective or ineffective is caused by several factors, including teachers, students, and conditions during learning. The media developed is not always appropriate and suitable for use by each student and in a certain time and environment. Purba et al. (2021) stated that there is no perfect media. Each media must advantages and disadvantages. have Accordingly, there is no best media

because a media may be suitable for certain purposes but might not suitable for other purposes.

There are several limitations in this study: first, AR media only focuses on the anatomical structure and morphology of the human reproductive system and has not been able to visualize the microscopic structure of the human reproductive system organs (histology) and reproductive system physiology processes (such as gametogenesis, menstrual cycles and fertilization). Thus, further research is expected to develop AR media which covers this material in more detailed. Second, this media is android-based, so it can only be used on android-based student smartphones, hence future research is expected to be able to develop AR media on various types of operating systems.

Conclusion

The resulting developed AR media is declared as suitable for use in learning based on the results of the validation of media experts and material experts. This media also received a positive response from students and teachers in the limited trial phase. Although, the effectiveness of using AR media to improve students' cognitive abilities in learning human reproductive system is not significantly different from learning without AR media, still there is an increase trend of students' cognitive abilities when using the AR media. The limitation of AR media can be used as the basis for further research to develop a more complete AR media, especially with regard to a more detailed microscopic structure and physiological processes in the human reproductive system.

References

- Achmad, F., Pea, O., & 'Aqidatu, A. (2020). Pengaruh Model Discovery Learning Menggunakan Kamus Bergambar Sistem Reproduksi Manusia Terhadap Hasil Belajar Kognitif Peserta Didik. *Jurnal Biologi Dan Pembelajarannya* (*JB&P*), 7(2), 55-59. https://doi.org/10.29407/jbp.v7i2.15 180
- Aditama, P. W., Adnyana, I. N. W., & Ariningsih, K. A. (2019). Augmented

Reality dalam Multimedia Pembelajaran. *SENADA (Seminar Nasional Desain Dan Arsitektur), 2,* 176–182.

- Akcayir, М., & Akcayir, G. (2016). Advantages Challenges and Associated with Augmented Reality for Education: A Systematic Review of the Literature. Educational Research Review, 1 - 11.20, https://doi.org/https://doi.org/10.10 16/j.edurev.2016.11.002
- Andriyana, Y., Noer, S. H., & Gunowibowo, P. (2013). Pengaruh Pembelajaran Audiovisual terhadap Pemahaman Konsep Matematika Siswa. Jurnal Pendidikan Matematika Universitas Lampung, 1(9).
- Billik, A. H. S. (2021). Peran Model Problem Based Learning Berbantuan Media terhadap Kemampuan Pemecahan Masalah pada Materi Sistem Reproduksi. *Edulab : Majalah Ilmiah Laboratorium Pendidikan, 6*(1), 15–28. https://doi.org/10.14421/edulab.202 1.61.02
- Cabiria, J. (2012). *Augmenting Engagement: Augmented Reality in Education* (pp. 225–251). Emerald Group Publishing Limited.

https://doi.org/10.1108/S2044-9968(2012)000006C011

- Cheah, M., Quah, Y., Wong, P., & Zainon, W. M. N. (2014). Augmented Reality: A Review on Its Issues and Application in Teaching and Learning. *International Journal of Computer and Information Technology*, *3*(2), 269– 274.
- Cho, H. S., Park, Y. K., Gupta, S., Yoon, C., Han, I., Kim, H. S., Choi, H., & Hong, J. (2017). Augmented Reality in Bone Tumour Resection: an Experimental Study. *Bone & Joint Research, 6*(3), 137–143.
- Darmadi, H. (2017). *Pengembangan Model dan Metode Pembelajaran dalam Dinamika Belajar Siswa*. Deepublish.
- Dewi, N., Murtinugraha, R. E., & Arthur, R. (2018). Pengembangan Media Pembelajaran Interaktif pada Mata Kuliah Teori dan Praktik Plambing di Program StudI S1 PVKB UNJ. Jurnal PenSil, 7(2), 95-104. https://doi.org/10.21009/pensil.7.2.6
- Dzalila, L., Ananda, A., & Zuhri, S. (2020). Pengaruh Pembelajaran Daring pada Masa Pandemi Covid-19 terhadap

Tingkat Pemahaman Belajar Mahasiswa. *Jurnal Signal*, *8*(2), 89– 214.

- Febriana, R. (2019). *Evaluasi Pembelajaran*. Bumi Aksara.
- Hake, R. R. (1999). *Analyzing change/gain scores*. USA.
- Hassan, R. (2019). Augmented Reality Technology: History, Application, Impact on Market & Future Recommendation Challenges. *Application, Impact on Market & Future Recommendation Challenges* (December 31, 2019).
- Hikmawati, V. Y., Rustaman, N., & Saefudin, S. (2014). Efektivitas SQ5R terhadap Pengetahuan Konseptual dan Retensi Siswa SMA pada Pembelajaran Sistem Reproduksi Manusia. *Jurnal Pengajaran MIPA*, *19*(2), 199–205. https://doi.org/https://doi.org/10.18 269/jpmipa.v19i2.36180.g15560
- Ibili, E. (2019). Effect of Agumented Reality Environments on Cognitive Load: Pedagogical Effect, Instructional Design, Motivation and Interaction Interfaces. *International Journal of Progressive Education*, *15*(5), 42–57. https://doi.org/10.29329/ijpe.2019.2 12.4
- Ilhami, A., Zein, N., Habibah, S., Zulfahmi, Permana, N., & Turista, D. D. (2021). Implementing of Islamic Learning Integrated in Biology Education through Team Teaching Method to Enhance Students' Understanding of Sex Education. *Bioeducation Journal*, 5(1), 46–55. https://doi.org/https://doi.org/10.24 036/bioedu.v5i1.315
- Ituga, A. (2021). *Evaluasi Pembelajaran*. Penerbit Media Sains Indonesia.
- Ivanova, М., & Ivanov, G. (2011). Enhancement Learning of and Computer Teaching in Graphics Through Marker Augmented Reality Technology. International Journal of New Computer Architectures and *Their Applications*, *1*(1), 176–184.
- Juannita, J., & Adhi, P. B. (2017). Pengembangan Media Pembelajaran Sistem Pencernaan Manusia Untuk Kelas 8 SMP Dengan Fitur Augmented Reality Berbasis Android (Studi Kasus : SMPN 7 Depok). *PINTER : Jurnal Pendidikan Teknik Informatika Dan Komputer*, 1(1), 76-81. https://doi.org/10.21009/pinter.1.1.1

Putri, dkk | Development of augmented reality learning media...

0

- Kamarulzaman, N. A. (2021). *Semiotic Icon Design for Motivating Youth in Reciting Quran*. University Sains Islam Malaysia.
- Kamelia, M., Ahmad, A., & Novitasari, Y. (2018). Pengaruh Strategi Joyful Learning dengan Teknik Mind Map terhadap Hasil Belajar Kognitif Peserta Didik Kelas XI IPA SMA Negeri 6 Bandar Lampung. *Biosfer: Jurnal Tadris Biologi*, *8*(2), 132–157. https://doi.org/10.24042/biosf.v8i2.2 303
- Kawuryan, F., & Raharjo, T. (2012). Pengaruh Stimulasi Visual untuk Meningkatkan Kemampuan Membaca pada Anak Disleksia. *Jurnal Psikologi: PITUTUR*, 1(1), 9–18.
- Lubis, N. F., & Simatupang, Z. (2014). Peningkatan Daya Retensi Peserta Didik terhadap Konsep-Konsep Biologi Melalui Pemanfaatan Media Adobe Flash pada Model Pembelajaran Langsung. *Prosding SemNas Biologi Dan Pembelajarannya Program Studi Pendidikan Biologi Universitas Negeri Medan*.
- Ngabidin, M. (2021). Mekar Berseri di Masa Pandemi (Kumpulan Best Practices Inovasi Pembelajaran pada Sekolah Model di Masa Pandemi Covidd 19) SMP, SMA, SMK. Deepublish.
- Nurzannah, & Carlina, A. (2021). *Penilaian Autentik pada Pembelajaran Al-Qur'an*. UMSU Press.
- Panggabean, N., & Danis, A. (2020). *Desain Pengembangan Bahan Ajar Berbasis Sains*. Yayasan Kita Menulis.
- Purba, R., Mawati, A., Ardiana, D. P., & Pramusita, S. (2021). *Media dan Teknologi Pembelajaran*. Yayasan Kita Menulis.
- Puspendik. (2019). Laporan Hasil Ujian Nasional. https://hasilun.puspendik.kemdikbu d.go.id/#2019!sma!capaian_wilayah!1 0&01&0002!a&06&T&T&1&unbk!3!&
- Qumillaila, Q., Susanti, B. H., & Zulfiani, Z. (2017). Pengembangan Augmented Reality Versi Android sebagai Media Pembelajaran Sistem Ekskresi Manusia. *Cakrawala Pendidikan*, *XXXVI*(1), 57-69.
- Radu, I. (2012). Why Should My Students Use AR? A Comparative Review of the Educational Impacts of Augmented-

Reality. Why Should My Students Use AR? A Comparative Review of the Educational Impacts of Augmented-Reality. https://doi.org/978-1-4673-4662-7

- Richey, R. C., & Klein, J. D. (2007). *Design and Development Research: Methods, Startegies, and Issues.* Lawrence Eelbaum Associates.
- Riduwan. (2011). Belajar Mudah Penelitian untuk Guru-Karyawan dan Peneliti Pemula. Alfabeta.
- Rosa, F. O. (2017). Eksplorasi Kemampuan Kognitif Siswa terhadap Kemampuan Memprediksi, Mengobservasi dan Menjelaskan Ditinjau dari Gender. *Jurnal Pendidikan Fisika*, 5(2), 111– 118.

https://doi.org/http://dx.doi.org/10. 24127/jpf.v5i2.987

- Slamet, E. (2020). *Sketchup: Solid Tools dan Sandbox pada Desain dan Pemodelan Bangunan*. Multimedia Edukasi.
- Susanto, J. (2012). Pengembangan Perangkat Pembelajaran Berbasis Lesson Study dengan Kooperatif Tipe Numbered Heads Together untuk Meningkatkan Aktivitas dan Hasil Belajar IPA di SD. Journal of Primary Educational, 1(2).
- Susilawati, S., Musiyam, M., & Wardana, Z. (2021). *Pengantar Pengembangan Bahan dan Media Ajar*. Muhammadiyah University Press.
- Syahdiani, S., Kardi, S., & Sanjaya, I. G. M. (2017). Pengembangan Multimedia Interaktif Berbasis Inkuiri pada Materi Sistem Reproduksi manusia untuk Meningkatkan Hasil Belajar dan Melatihkan Keterampilan Berpikir Kritis Siswa. JPPS (Jurnal Penelitian Pendidikan Sains), 5(1), 727-741.
- Tanuwijaya, N., & Tambunan, W. (2021). Alternatif Solusi Model Pembelajaran untuk Mengatasi Resiko Penurunan Capaian Belajar dalam Pembelajaran Tatap Muka Terbatas di Masa Pandemic Covid 19 (Studi Kasus Analisis Kebijakan Pendidikan). Jurnal Manajemen Pendidikan, 10(2), 80–90.
- Tenzer, A., Handayani, N., & Daniarsih, A. (2022). Identifikasi Miskonsepsi Materi Sistem Reproduksi pada Buku Teks SMA Kelas XI di Kota Malang. *Jurnal Pendidikan Biologi*, *13*(1), 11– 23.
- Wahid, N. T. B. A. (2019). Development of a

Problem-Posing Multimedia Module and Its Effectiveness to Enhance Student Performance in Form Four Biology. Universiti Putra Malaysia.

Yasin, A. N., & Ducha. (2017). Kelayakan

Teoritis Multimedia Interaktif Berbasis Articulate Storyline Materi Sistem Reproduksi Manusia Kelas XI SMA. *BioEdu*, 6(2), 169–174.